

Latest Tracking Poll Results

May 10, 2022

Contact Information

- Date of survey: 30/4-6/5/2022
- Survey method: Random telephone survey conducted by real interviewers
- Target population: Cantonese-speaking Hong Kong residents aged 18 or above
- Sample size: 1,000 (including 500 landline and 500 mobile samples)
- Effective response rate: 41.5%
- Sampling error: Sampling error of percentages not more than +/-4%, that of net values not more than +/-6% and that of ratings not more than +/-2.3 at 95% conf. level
- Weighting method: Rim-weighted according to figures provided by the Census and Statistics Department. The gender-age distribution of the Hong Kong population came from "Mid-year population for 2021", while the educational attainment (highest level attended) distribution and economic activity status distribution came from "Women and Men in Hong Kong Key Statistics (2021 Edition)".

Survey Topic

3

Popularity of Chief Executive

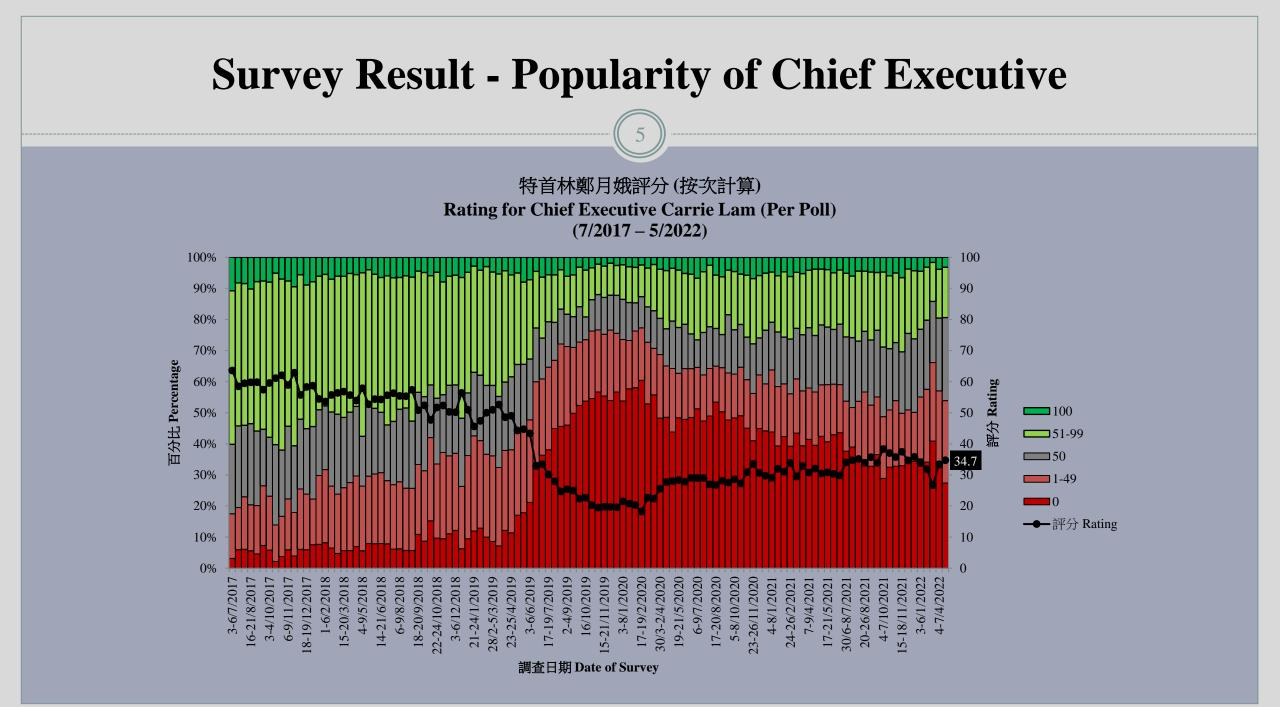
- Popularity of Secretaries of Departments
- Core Social indicators
 - o Degree of freedom
 - Degree of stability
 - Compliance with the rule of law
 - o Degree of prosperity
 - o Degree of democracy

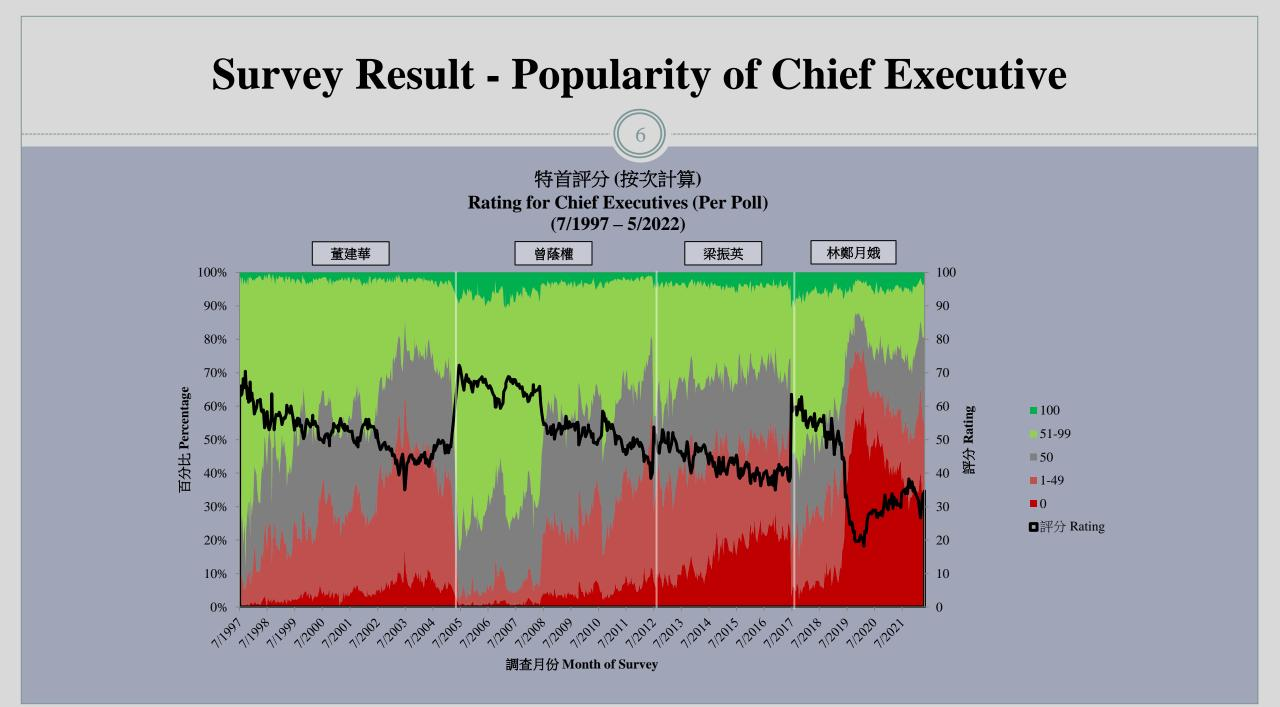
Survey Result - Popularity of Chief Executive

Popularity of Chief Executive

		4-7/4/2022	30/4-6/5/2022	Change	Record
CE Carrie Lam	Rating	33.4	34.7	1.3	Record high since Dec. 2021
	Vote of confidence	13%	14%	1%	Record high since Feb. 2022
	Vote of no confidence	78%	78%		Record low since Feb. 2022
	Net approval rate	-65%	-64%	1%	Record high since Feb. 2022

• Our latest survey shows that the popularity rating of CE Carrie Lam is 34.7 marks, with 27% of respondents giving her 0 mark. Her approval rate is 14%, disapproval rate 78%, giving a net popularity of negative 64 percentage points. Both her rating and net approval rate have not changed much from a month ago.





Survey Topic

• Popularity of Chief Executive

Popularity of Secretaries of Departments

• Core Social indicators

- o Degree of freedom
- Degree of stability
- Compliance with the rule of law
- o Degree of prosperity
- o Degree of democracy

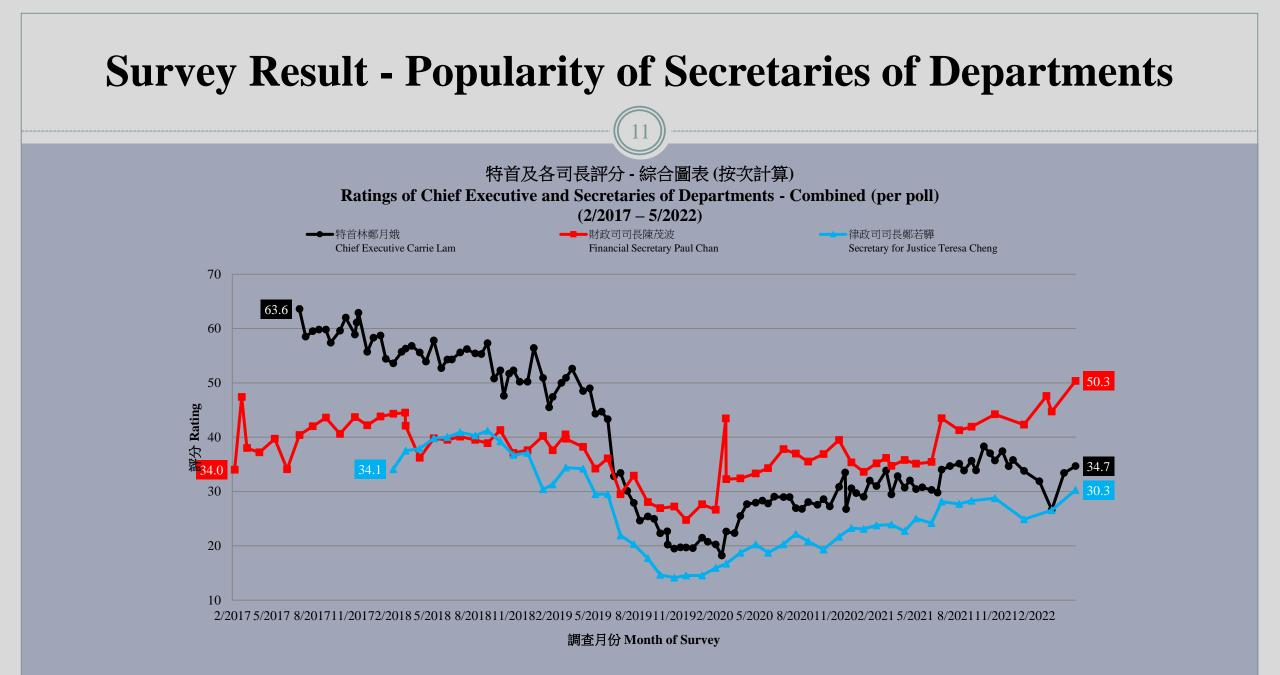
Survey Result - Popularity of Secretaries of Departments

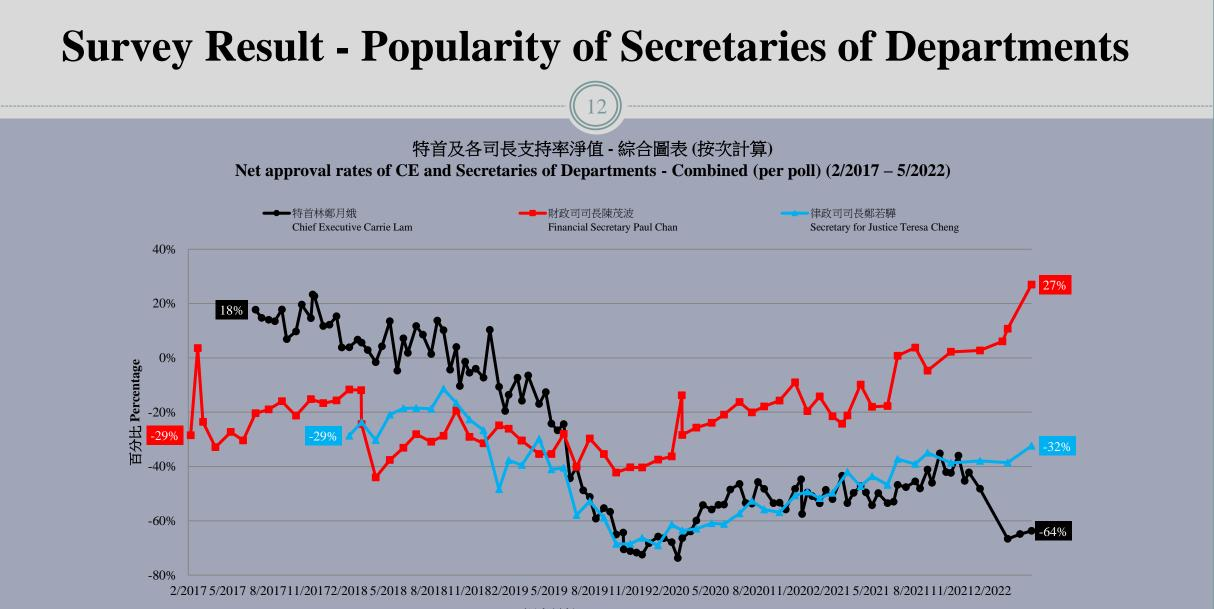
Secretaries of Departments

		23/2/2022#	7-11/3/2022	30/4-6/5/2022	Change	Record
Financial Secretary Paul Chan	Rating	47.6	44.7	50.3	▲ 5.6 *	All-time record high since Feb. 2017
	Net approval rate	6%	11%	27%	▲16% *	All-time record high since Feb. 2017
Secretary for Justice Teresa Cheng	Rating		26.6	30.3	▲ 3.7 *	Record high since Apr. 2019
	Net approval rate		-39%	-32%	6%	Record high since Apr. 2019

• The latest support rating of FS Paul Chan is 50.3 marks and his net popularity stands at positive 27 percentage points while those of SJ Teresa Cheng are 30.3 marks and negative 32 percentage points. FS' rating and net approval rate as well as SJ's rating have significantly improved, registering new highs since records began in February 2017 and April 2019 respectively.

This is our Budget instant survey, which only asked for FS's rating and approval rate.





調查月份 Month of Survey

Survey Topic

13

• Popularity of Chief Executive

• Popularity of Secretaries of Departments

Core Social Indicators

- Degree of freedom
- Degree of stability
- Compliance with the rule of law
- Degree of prosperity
- Degree of democracy

Survey Result - Social Indicators

Five Core Social Indicators

	4-7/4/2022	30/4-6/5/2022	Change	Record
Freedom	5.34	5.13	▼0.21	Record low since Mar. 2022
Stability	5.06	5.12	▲0.05	Record high since Nov. 2021
Rule of law	5.14	5.03	▼0.11	Record low since Mar. 2022
Prosperity	4.93	4.87	▼0.06	Record low since Mar. 2022
Democracy	4.51	4.27	▼0.24	Record low since Mar. 2022

• On a scale of 0 to 10, people's ratings on the five core social indicators ranked from the highest to the lowest are "freedom", "stability", "rule of law", "prosperity" and "democracy". Their scores are 5.13, 5.12, 5.03, 4.87 and 4.27 respectively. The ratings of all indicators have not registered any significant changes compared with a month ago.

