

Hong Kong Public Opinion Program of Hong Kong Public Opinion Research Institute

PopPanel Research Report No. 64 cum "We Hongkongers" Research Report No. 46

Survey Date: 2 to 8 March 2021

Release Date: 12 March 2021

Copyright of this report was generated by the Hong Kong Public Opinion Program (HKPOP) and opened to the world. HKPOP proactively promotes open data, open technology and the free flow of ideas, knowledge and information. The predecessor of HKPOP was the Public Opinion Programme at The University of Hong Kong (HKUPOP). "POP" in this publication may refer to HKPOP or HKUPOP as the case may be.

Research Background

"We Hongkongers" is an initiative advocated by Hong Kong Public Opinion Program (HKPOP) of Hong Kong Public Opinion Research Institute (HKPORI), with the support of many members of the civic society. With reference to the petition website "We the People" hosted by the White House of the United States, "We Hongkongers" aims to reflect public sentiment by conducting scientific research on any issues raised by Hong Kong citizens: https://www.pori.hk/wehongkongers_factsheet_20191017_chi.

"We Hongkongers" Project officially started on 17 October 2019, in the form of intensive rolling surveys. A total of 12 reports were published as of December 23, 2019. In mid-May 2020, in response to the rapid changes in Hong Kong's political and public sentiment, HKPOP redeveloped the "We Hongkongers" Project. Coupled with the rapid development of the "HKPOP Panel" established by PORI in July 2019, PORI decided to launch the "We Hongkongers Panel Survey" to further strengthen interaction with the public and as well as collect and analyze public opinion and there are 29 reports in total. In January 2021, PORI redeveloped the "We Hongkongers" Project again to strengthen the cooperation with non-governmental organizations, civil society organizations, concern groups and professional organizations, and the results will be released in the form of mini-forums to initiate policy discussions.

This report also represents Report No. 64 under HKPOP Panel survey series, as well as Report No. 46 under the "We Hongkongers" Project Series. The research is co-organized with the CarbonCare InnoLab CCIL Community Climate Advocacy Group on the theme "Public Space and Solar Power System".

HKPOP sent out emails to all panel members at the beginning of the survey, inviting them to fill in the questionnaire at the designated online platform. Members were allowed to make repeated submissions, while only the last submission of each individual member would be used for analysis.

Contact Information

Herewith the contact information of the "We Hongkongers" Panel Survey:

Table 1: Detailed Contact Information

Survey method	Online survey
Target population	HKPOP Panel samples, namely Hong Kong People Representative Panel (Probability-based Panel) and Hong Kong People Volunteer Panel (Non-probability-based Panel)
Weighting method	The figures are rim-weighted according to 1) gender-age distribution, educational attainment (highest level attended) distribution, economic activity status distribution of Hong Kong population and by District Councils population figures from Census and Statistics Department; 2) Voting results of District Councils Election from Registration and Electoral Office; 3) rating distribution of Chief Executive from regular tracking surveys.
Date of survey	March 2, 3pm – March 8, 3pm
Total sample size	5,539
Response rate	5.8%
Sampling error [1]	Sampling error of percentages at +/-1% at 95% confidence level

^[1] All error figures in this release are calculated at 95% confidence level. "95% confidence level" means that if we were to repeat a certain survey 100 times with different random samples, we would expect 95 times having the population parameter within the respective error margins calculated. Because of sampling errors, when quoting percentages, journalists should refrain from reporting decimal places, whereas one decimal place can be used when quoting rating figures.

PopPanel Composition

Regarding data collection, survey data from both the Hong Kong People Representative Panel and Hong Kong People Volunteer Panel were collected in the form of online questionnaire.

Among them, the Hong Kong People Representative Panel comes from members of the "HKPOP Panel" recruited in regular random telephone surveys. HKPOP uses "HKPOP Panel" as a framework for conducting surveys for different research projects, any eligible family member in the household may be invited to participate in a specific research.

Meanwhile, members of the Hong Kong People Volunteer Panel are recruited online. Citizens only need to self-register in HKPORI website to participate in online questionnaires.

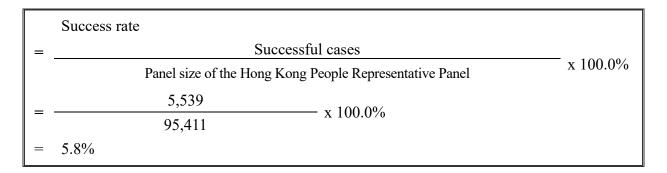
All panel data collected will be adjusted using rim-weighting, to minimize the effects of self-selection bias or participation bias. Details are documented in the Weighting Procedure section.

Response Rate

HKPOP adopts a set of contact definition in compliance with most international standards. Historically, the social research community in Hong Kong has developed its own set of contact rates, cooperation rates, response rates, and so on. HKPOP normally reports the "success rate" for online surveys.

The calculation of the success rates in this study refers to the following tables.

Table 2: Calculation of success rate of the HKPOP Panel (by HKPOP definition)



.

Weighting Procedure

HKPOP has continuously adopted and enhanced its weighting method over the past few decades. For this survey, HKPOP adopts a "2 by 5 by 2 by 4 by 18 by 3 by 13" weighting procedure involving seven variables, namely, gender, age, educational attainment, economic activity status, district (18 cells), voting record (3 cells) and rating of Chief Executive (13 cells). Basically, the raw data of practically all random telephone surveys conducted by HKPOP are rim-weighted by the figures obtained from the Hong Kong Census and Statistics Department and/or Registration and Electoral Office so that the marginal distribution of the sample in terms of gender, age, educational attainment and economic activity status would match with that of the general population figures from the Hong Kong Census and Statistics Department. The marginal distribution of the sample in terms of district and voting record would match that of the general population figures from the Hong Kong Census and Statistics Department and/or Registration and Electoral Office. The marginal distribution of the sample in terms of "rating of Chief Executive" would match that of the general population in HKPOP's regular tracking surveys. This rim-weighting method (sometimes called raking) is found to be the most practicable method in processing HKPOP's survey data.

Specifically, the gender and age groupings used for weighting are as follows:

- Male 12-29
- Male 30-39
- Male 40-49
- Male 50-59
- Male 60 or above

- Female 12-29
- Female 30-39
- Female 40-49
- Female 50-59
- Female 60 or above

The educational attainments used for weighting are as follows:

- Secondary or below
- Tertiary or above

The economic activity statuses used for weighting are as follows:

- Working population / Others
- Home-makers / Housewives
- Students
- Retired person

The districts used for weighting are as follows:

- Central and Western
- Wan Chai
- Eastern
- Southern
- Yau Tsim Mong
- Sham Shui Po
- Kowloon City
- Wong Tai Sin
- Kwun Tong

- Tsuen Wan
- Tuen Mun
- Yuen Long
- North
- Tai Po
- Sai Kung
- Sha Tin
- Kwai Tsing
- Islands

The voting records used for weighting are as follows:

- Candidates of pro-democracy camp
- Candidates of non-pro-democracy camp
- Did not vote / blank/void vote

The "rating of Chief Executive" groupings used for weighting are as follows:

- 0 mark
- 1-9 mark(s)
- 10-19 marks
- 20-29 marks
- 30-39 marks
- 40-49 marks
- 50 marks
- 51-60 marks
- 61-70 marks
- 71-80 marks
- 81-90 marks
- 91-99 marks
- 100 marks

Quantitative Analysis Results

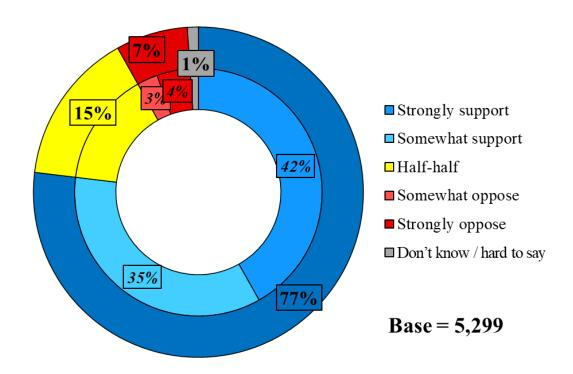
Quantitative analysis results of the "We Hongkongers" Panel Survey, after applying the standard weighting procedures, are as follows, all questions listed hereby are opinion questions:

Table 3: Q1 Survey results; Survey period: 2-8/3/2021

Q1 How much do you support or oppose the government to install solar power systems at public space such as parks, highways and reservoirs?	Combined ^[2] (Base=5,299)
Strongly support Somewhat support	42% 35% } 77%
Half-half	15%
Somewhat oppose Strongly oppose Strongly oppose	3% 4% } 7%
Don't know / hard to say	1%
Mean ^[3]	4.1

^[2] The aggregated figures come from adjusting the by-group weighted figures using ratio of "pan-democratic" vs "non-pan-democratic" collected in regular tracking survey.

Chart 1: Q1 Combined chart



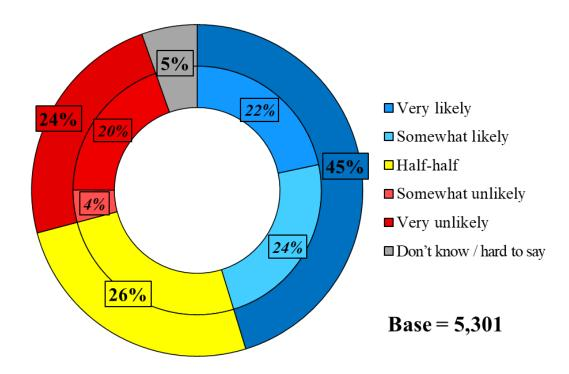
^[3] The mean value is calculated by quantifying all individual responses into 1, 2, 3, 4, 5 marks according to their degree of positive level, where 1 is the lowest and 5 the highest, and then calculate the sample mean.

Table 4: Q2 Survey results; Survey period: 2-8/3/2021

Q2 If you could choose who in the solar power systems man annual rate of return o likely is it that you would p	nentioned above with f about 4-5%, how	Combined ^[4]					
Very likely	1	22%	,				
Somewhat likely	} Likely	24%	} 45%				
Half-hal	f	26%					
Somewhat unlikely	,	4%	,				
Very unlikely	} Unlikely	20%	} 24%				
Don't know / ha	rd to say	5%					
Mean ^[5]		3.3					

^[4] The aggregated figures come from adjusting the by-group weighted figures using ratio of "pan-democratic" vs "non-pan-democratic" collected in regular tracking survey.

Chart 2: Q2 Combined chart



^[5] The mean value is calculated by quantifying all individual responses into 1, 2, 3, 4, 5 marks according to their degree of positive level, where 1 is the lowest and 5 the highest, and then calculate the sample mean.

Appendices

Appendix 1: Demographic profile of respondents

Gender:	Pro-democracy camp supporters	Non-pro-democracy camp supporters #	Total

		Raw sample		Weighted sample		Raw sample		Weighted sample		Raw sample		Weighted sample	
		Freq	%	Freq	%	Freq	%	Freq	%	Freq	%	Freq	%
Male		2,567	53.9%	876	47.1%	300	54.9%	1,634	50.7%	2,867	54.0%	2,510	49.3%
Female		2,185	45.9%	981	52.7%	245	44.9%	1,590	49.3%	2,430	45.8%	2,572	50.6%
Other		7	0.1%	4	0.2%	1	0.2%	1	<0.1%	8	0.2%	5	0.1%
	Total	4,759	100.0%	1,862	100.0%	546	100.0%	3,226	100.0%	5,305	100.0%	5,088	100.0%
	Missing case(s)	1		<1		0		0		1		<1	

Age:	Pro-democracy camp supporters	Non-pro-democracy camp supporters #	Total
------	-------------------------------	-------------------------------------	-------

	Raw sample		Weighted sample		Raw sample		Weighted sample		Raw sample		Weighted sample	
	Freq	%	Freq	%	Freq	%	Freq	%	Freq	%	Freq	%
12 - 29	699	14.7%	591	31.7%	47	8.6%	316	9.8%	746	14.1%	907	17.8%
30 - 39	1,178	24.8%	255	13.7%	95	17.4%	261	8.1%	1,273	24.0%	516	10.1%
40 - 49	1,206	25.4%	357	19.2%	134	24.5%	625	19.4%	1,340	25.3%	982	19.3%
50 - 59	1,069	22.5%	421	22.6%	147	26.9%	1,326	41.1%	1,216	22.9%	1,747	34.3%
60 or above	604	12.7%	237	12.8%	123	22.5%	697	21.6%	727	13.7%	934	18.4%
Total	4,756	100.0%	1,861	100.0%	546	100.0%	3,226	100.0%	5,302	100.0%	5,087	100.0%
Missing case(s)	4	0%	1	0%	0		0		4		1	

Education attainment:	Education attainment: Pro-democracy camp supporters							upporters #	Total				
	Raw sample		Weighted sample		Raw	Raw sample		Weighted sample		Raw sample		ed sample	
	Freq	%	Freq	%	Freq	%	Freq	%	Freq	%	Freq	%	
Primary or below	10	0.2%	13	0.7%	3	0.6%	6	0.2%	13	0.2%	19	0.4%	
Secondary	708	14.9%	572	30.7%	119	21.9%	1,028	31.9%	827	15.6%	1,599	31.5%	
Tertiary or above	4,041	84.9%	1,275	68.6%	421	77.5%	2,191	67.9%	4,462	84.2%	3,466	68.2%	
Total	4,759	100.0%	1,859	100.0%	543	100.0%	3,225	100.0%	5,302	100.0%	5,084	100.0%	
Missing case(s)	1	0%	3	0%	3		1		4		3		

Occupation:	Pro-	democracy	camp sup	porters	Non-pr	o-democrac	cy camp si	apporters #	Total				
	Raw	sample	Weighted sample		Raw sample		Weighted sample		Raw sample		Weighted sample		
	Freq	%	Freq	%	Freq	%	Freq	%	Freq	%	Freq	%	
Administrators and	1,870	39.3%	332	17.9%	197	36.3%	1,101	34.1%	2,067	39.0%	1,432	28.2%	
professionals	1,070	37.370	332	17.770	177	30.370	1,101	31.170	2,007	37.070	1,432	20.2%	
Clerks and service	1,280	26.9%	506	27.3%	135	24.9%	682	21.2%	1,415	26.7%	1,188	23.4%	
workers	1,200	20.770	300	21.570	133	27.770	002	21.2/0	1,713	20.770	1,100	23.470	
Workers	98	2.1%	141	7.6%	10	1.8%	49	1.5%	108	2.0%	190	3.7%	
Students	191	4.0%	323	17.4%	12	2.2%	175	5.4%	203	3.8%	498	9.8%	
Home-makers /	221	4.6%	242	13.1%	25	4.6%	216	6.7%	246	4.6%	458	9.0%	
housewives	221	4.070	242	13.170	23	4.070	210	0.770	240	4.070	430	9.070	
Others	1,094	23.0%	312	16.8%	164	30.2%	1,003	31.1%	1,258	23.7%	1,314	25.9%	
Total	4,754	100.0%	1,856	100.0%	543	100.0%	3,225	100.0%	5,297	100.0%	5,081	100.0%	
Missing case(s)	6		6		3		1		9		7		

District:	Pro-	democracy	camp sup	porters	Non-pr	o-democrac	cy camp si	upporters #	Total			
	Raw	sample	Weight	ed sample	Raw	sample	Weight	ed sample	Raw	sample	Weight	ed sample
	Freq	%	Freq	%	Freq	%	Freq	%	Freq	%	Freq	%
Central & Western	192	4.1%	48	2.6%	30	5.6%	107	3.4%	222	4.2%	156	3.1%
Wan Chai	104	2.2%	33	1.8%	18	3.4%	123	3.9%	122	2.3%	156	3.1%
Eastern	465	9.9%	60	3.3%	72	13.5%	344	10.8%	537	10.2%	404	8.0%
Southern	187	4.0%	42	2.3%	21	3.9%	125	3.9%	208	4.0%	167	3.3%
Yau Tsim Mong	193	4.1%	55	3.0%	17	3.2%	86	2.7%	210	4.0%	141	2.8%
Sham Shui Po	256	5.4%	103	5.6%	30	5.6%	265	8.3%	286	5.5%	368	7.3%
Kowloon City	252	5.4%	42	2.3%	31	5.8%	234	7.3%	283	5.4%	276	5.5%
Wong Tai Sin	233	4.9%	36	2.0%	19	3.6%	62	1.9%	252	4.8%	98	1.9%
Kwun Tong	364	7.7%	329	17.9%	40	7.5%	330	10.3%	404	7.7%	658	13.1%
Tsuen Wan	234	5.0%	72	3.9%	30	5.6%	76	2.4%	264	5.0%	148	2.9%
Tuen Mun	277	5.9%	229	12.5%	32	6.0%	151	4.7%	309	5.9%	381	7.6%
Yuen Long	302	6.4%	122	6.7%	40	7.5%	315	9.9%	342	6.5%	438	8.7%
North	141	3.0%	41	2.2%	19	3.6%	169	5.3%	160	3.1%	210	4.2%
Tai Po	204	4.3%	211	11.5%	23	4.3%	113	3.5%	227	4.3%	324	6.4%
Sai Kung	390	8.3%	49	2.7%	31	5.8%	239	7.5%	421	8.0%	288	5.7%
Sha Tin	544	11.6%	176	9.6%	50	9.4%	205	6.4%	594	11.3%	381	7.6%
Kwai Tsing	270	5.7%	173	9.4%	21	3.9%	189	5.9%	291	5.6%	363	7.2%
Islands	101	2.1%	14	0.8%	10	1.9%	63	2.0%	111	2.1%	77	1.5%
Total	4,709	100.0%	1,836	100.0%	534	100.0%	3,196	100.0%	5,243	100.0%	5,032	100.0%
Missing case(s)	51		26		12		30		63		55	

Political inclination:	Pro-democracy camp supporters					o-democrac	cy camp si	apporters #	Total				
	Raw	sample	Weight	ed sample	Raw	sample	Weight	ed sample	Raw	sample	Weight	ed sample	
	Freq	%	Freq	%	Freq	%	Freq	%	Freq	%	Freq	%	
Pro-democracy camp	2,723	57.2%	1,226	65.9%	0	0%	0	0%	2,723	51.3%	1,226	24.1%	
Pro-establishment camp	0	0%	0	0%	41	7.5%	551	17.1%	41	0.8%	551	10.8%	
Localist	2,037	42.8%	636	34.1%	0	0%	0	0%	2,037	38.4%	636	12.5%	
Centrist	0	0%	0	0%	162	29.7%	842	26.1%	162	3.1%	842	16.5%	
Others	0	0%	0	0%	0	0%	0	0%	0	0%	0	0%	
No political inclination /													
politically neutral / don't	0	0%	0	0%	343	62.8%	1,833	56.8%	343	6.5%	1,833	36.0%	
belong to any camp													
Don't know / hard to say	0	0%	0	0%	0	0%	0	0%	0	0%	0	0%	
Total	4,760	100.0%	1,862	100.0%	546	100.0%	3,226	100.0%	5,306	100.0%	5,088	100.0%	
Missing case(s)	0		0		0		0		0		0		

Voted political camp:	Pro-	democracy	camp sup	porters	Non-pro-democracy camp supporters #				Total			
	Raw sample		Weighted sample		Raw sample		Weighted sample		Raw sample		Weighted sampl	
	Freq	%	Freq	%	Freq	%	Freq	%	Freq	%	Freq	%
Democratic	4,502	95.1%	927	50.3%	320	58.7%	352	10.9%	4,822	91.3%	1,279	25.3%
Non-democratic	9	0.2%	63	3.4%	104	19.1%	1,677	52.1%	113	2.1%	1,740	34.4%
Did not vote / blank vote /												
void vote / don't know /	159	3.4%	405	21.9%	93	17.1%	838	26.0%	252	4.8%	1,243	24.5%
hard to say / refuse to	139	3.470	403	21.970	93	17.170	030	20.0%	232	4.070	1,243	24.370
answer												
Not a registered voter	65	1.4%	450	24.4%	28	5.1%	352	10.9%	93	1.8%	803	15.9%
Total	4,735	100.0%	1,845	100.0%	545	100.0%	3,219	100.0%	5,280	100.0%	5,064	100.0%

^{*(}Only for respondents aged 18 or above or refuse to answer age)

[#] Including pro-establishment camp supporters, centrist supporters, no political inclination / politically neutral / do not belong to any camp

Appendix 2: Contact Information

Total valid samples	5,539
Survey period	2-8/3/2021
Success rate	5.8%
Questionnaires sent out	95,411
Questionnaires received	5,926
Ineligible samples	20
Invalid samples	290
Incomplete samples	77
Standard error	0.7%
Sampling error	3.8%

Appendix 3: Quantitative analyses

Q1 Survey results; Survey period: 2-8/3/2021

Q1 How much do you support or oppose the	Pro-democracy	camp supporters	Non-pro-democracy camp supporters #		Total	
government to install solar power systems at	Percentages		Percentages		Percentages	
public space such as parks, highways and reservoirs?	(Base=1,851)		(Base=3,226)		(Base=5,077)	
Strongly support } Support	22.7%	} 67.4%	52.8%	} 82.4%	41.8%	} 76.9%
Somewhat support	44.7%	} 07.4%	29.6%	} 82.4%	35.1%	} 70.9%
Half-half	25.5%		8.9%		15.0%	
Somewhat oppose	2.7%	} 4.3%	2.7%	} 8.6%	2.7%	} 7.1%
Strongly oppose } Oppose	1.6%	} 4.3%	6.0%	} 8.0%	4.4%	} /.1%
Don't know / hard to say	2.7%		0.1%		1.1%	
Total	100.0%		100.0%		100.0%	
Mean values	3.9		4.2		4.1	
Standard error of mean	<0.1		<0.1		<0.1	
Median	4.0		5.0		4.0	
Refuse to answer	11		<1		11	
Net value (Support- Oppose)	+63	.1%	+73.7% +69.9%		.9%	

[#] Including pro-establishment camp supporters, centrist supporters, no political inclination / politically neutral / do not belong to any camp

Q2 Survey results; Survey period: 2-8/3/2021

Q2 If you could choose whether or not to invest in	Pro-democracy	camp supporters	Non-pro-democracy camp supporters #		Total		
the solar power systems mentioned above with an	Percentages		Percentages		Percentages		
annual rate of return of about 4-5%, how likely is			(2)		(D. 5000)		
it that you would participate?	(Base=1,857)		(Base=3,226)		(Base=5,083)		
Very likely } Likely	11.7%	} 30.4%	27.4%	} 53.8%	21.7%	} 45.3%	
Somewhat likely	18.7%	} 30.4%	26.4%	} 33.6%	23.6%	} 43.3%	
Half-half	35.0%		20.2%		25.6%		
Somewhat unlikely } Unlikely	6.5%	} 25.9%	2.9%	} 22.5%	4.2%	} 23.7%	
Very unlikely	19.4%	} 23.9%	19.6%	} 22.3%	19.5%	} 23.7%	
Don't know / hard to say	8.8%		3.5%		5.4%		
Total	100	100.0%		100.0%		100.0%	
Mean values	3.0		3.4		3.2		
Standard error of mean	<0.1		<0.1		<0.1		
Median 3.0		.0	4.0		3.0		
Refuse to answer 5		0		5			
Net value (Likely- Unlikely)	+4.	.6%	+31.3%		+21.6%		

[#] Including pro-establishment camp supporters, centrist supporters, no political inclination / politically neutral / do not belong to any camp

Appendix 4: Survey questionnaire

HKPORI: We Hongkongers & Community Health Survey

Hong Kong Public Opinion Research Institute is politically neutral, we welcome different opinions. All personal data will be kept strictly confidential. You can fill in the questionnaire again at any time to express your latest views, and your last submission will be collated. For enquiries, please email us at panel@pori.hk.

Last	updated: xxxx-xx-xx xx:xx
Tent	ative next update: xxxx-xx-xx
*Red	quired
(Reg	gistered member) Panel ID: *
(Pleas	se do not alter the pre-filled ID)
(Reg	gistered member) Invitation token: *
(Pleas	se do not alter the pre-filled token)
(Nev	w member) Please first register as a HKPOP Panel member at
http	s://www.pori.hk/panel.html?lang=en *
\bigcirc	Already registered as a member earlier (Please go to the survey platform by clicking on the
	designated hyperlink sent to you by email)
\bigcirc	Have just registered as a member
\bigcirc	Not yet registered as a member, and will register after completing the survey (Please note: Your
	response will be removed if you have not yet successfully registered as a member at the time of data
	analysis)
Elig	ibility Confirmation
(Nev	v member)
`	nil used / will be used in registration: *

Are	you a Hong Kong resident aged 12 or above? *
\bigcirc	Yes
\bigcirc	No
We	Hongkongers
Hov	v much do you support or oppose the government to install solar power systems at public space
sucl	as parks, highways and reservoirs?
\bigcirc	Strongly support
\bigcirc	Somewhat support
\bigcirc	Half-half
\bigcirc	Somewhat oppose
\bigcirc	Strongly oppose
\bigcirc	Don't know / hard to say
If y	ou could choose whether or not to invest in the solar power systems mentioned above with an
ann	ual rate of return of about 4-5%, how likely is it that you would participate?
\bigcirc	Very likely
\bigcirc	Somewhat likely
\bigcirc	Half-half
\bigcirc	Somewhat unlikely
\bigcirc	Very unlikely
\bigcirc	Don't know / hard to say

Community Health

How likely do you think it is that you will contract novel coronavirus pneumonia over the next one month?

(Pleas	se select the closest answer. If you have another answer, please fill in the last item.)
\bigcirc	0% chance (Certainly not)
\bigcirc	0.001% chance (1 in 100,000)
\bigcirc	0.01% chance (1 in 10,000)
\bigcirc	0.1% chance (1 in 1,000)
\bigcirc	1% chance (1 in 100)
\bigcirc	5% chance (1 in 20)
\bigcirc	10% chance (1 in 10)
\bigcirc	15% chance
\bigcirc	20% chance
\bigcirc	25% chance
\bigcirc	30% chance
\bigcirc	35% chance
\bigcirc	40% chance
\bigcirc	45% chance
\bigcirc	50% chance
\bigcirc	60% chance
\bigcirc	70% chance
\bigcirc	80% chance
\bigcirc	90% chance
\bigcirc	100% chance (Certainly will)
\bigcirc	Don't know / hard to say
\bigcirc	Other:
Con	nmunity Health
•	you think the regulation prohibiting gatherings of more than a specific number of people in
pub	lic places should be completely lifted unconditionally in Hong Kong?
\bigcirc	Yes, the ban should be lifted unconditionally → Skip questions related to this regulation
\bigcirc	No, it should depend on the epidemic situation
\bigcirc	Don't know / hard to say

Community Health

How many consecutive days (the value of L mentioned before) with no more newly confirmed local case do you think there should be before it is appropriate to completely lift the regulation prohibiting gatherings of more than a specific number of people in public places?

Community Health

How many consecutive days (the value of N mentioned before) with no more newly confirmed local and imported case do you think there should be before it is appropriate to completely lift the regulation prohibiting gatherings of more than a specific number of people in public places?

Community Health

How many newly confirmed cases each day should there be before it would be appropriate to prohibit gatherings of more than 2 people? [The pandemic should be at its worst; For reference, there are 14 newly confirmed cases on March 1, 2021]

(To opt for "don't know / hard to say", please input 99999)

How many newly confirmed cases each day should there be before it would be appropriate to prohibit gatherings of more than 4 people? [The number of newly confirmed cases should be fewer than that in the previous question]

(To opt for "don't know / hard to say", please input 99999)

How many newly confirmed cases each day should there be before it would be appropriate to prohibit gatherings of more than 8 people? [The number of newly confirmed cases should be fewer than that in the previous question]

(To opt for "don't know / hard to say", please input 99999)

Hov	w many newly confirmed cases each day should there be before it would be appropriate to				
prohibit gatherings of more than 16 people? [The number of newly confirmed cases should be few					
tha	n that in the previous question]				
(To o	(To opt for "don't know / hard to say", please input 99999)				
	ase list combinations of [number of cases & number of people allowed in gatherings] that you ak is appropriate in the field below:				
Oth	ner Opinions				
Hov	w satisfied or dissatisfied are you with the government's performance in handling novel				
cor	onavirus pneumonia?				
\bigcirc	Very much satisfied				
\bigcirc	Somewhat satisfied				
\bigcirc	Half-half				
\bigcirc	Somewhat dissatisfied				
\bigcirc	Very much dissatisfied				
\bigcirc	Don't know / hard to say				
	ase rate on a scale of 0 to 100 your extent of support to the Chief Executive Carrie Lam, with 0 icating absolutely not supportive, 100 indicating absolutely supportive and 50 indicating half-				
half	f. How would you rate the Chief Executive Carrie Lam?				
(То с	opt for "don't know / hard to say", please input 8888)				
	nerally speaking, how satisfied or dissatisfied are you with the current political condition in				
HOI	ng Kong?				
\bigcirc	Very much satisfied				
0	Somewhat satisfied Helf helf				
\bigcirc	Half-half				

Somewhat dissatisfied

Very much dissatisfied

Don't know / hard to say

 \bigcirc

 \bigcirc

Gen	erally speaking, how satisfied or dissatisfied are you with the current economic condition in
Hon	g Kong?
\bigcirc	Very much satisfied
\bigcirc	Somewhat satisfied
\bigcirc	Half-half
\bigcirc	Somewhat dissatisfied
\bigcirc	Very much dissatisfied
\bigcirc	Don't know / hard to say
Gen	erally speaking, how satisfied or dissatisfied are you with the current livelihood condition in
Hon	g Kong?
\bigcirc	Very much satisfied
\bigcirc	Somewhat satisfied
\bigcirc	Half-half
\bigcirc	Somewhat dissatisfied
\bigcirc	Very much dissatisfied
\bigcirc	Don't know / hard to say
Oth	er Opinions
Do y	you have any survey question to suggest for our surveys?
(If yo	u do not have any suggestion, please leave this space blank.)
•	you have any needs which you want us to forward to your District Councillor or other persons
•	name here? (Please write down your contacts)
(The	request you make here is not part of our study, we simply want to bridge people who need help with people who can help.)

70 or above

Personal Information (Registered member)

The following section is about personal information, including: gender, age, educational attainment, occupation, political inclination, area of residence, voting behaviour in the 2019 District Council es

and	ction. If you have already provided relevant information in the previous PopPanel survey series have nothing to add or update, you may skip these questions. We will use the past data you
pro	vided in this survey series for analysis.
\bigcirc	I have already provided my personal information, and has nothing to add or update (skip questions
	on personal information)
\bigcirc	Provide / update personal information now
Per	sonal Information
Ger	nder
\bigcirc	Male
\bigcirc	Female
\bigcirc	Other
Age	•
_	e range
(If p	refer not to provide exact age)
\bigcirc	12 - 14
\bigcirc	15 - 17
\bigcirc	18 - 19
\bigcirc	20 - 24
\bigcirc	25 - 29
\bigcirc	30 - 34
\bigcirc	35 - 39
\bigcirc	40 - 44
\bigcirc	45 - 49
\bigcirc	50 - 54
\bigcirc	55 - 59
\bigcirc	60 - 64
\bigcirc	65 - 69

Edu	cational attainment
(The	highest level attended, regardless of whether you have completed the course, including what you are attending)
\bigcirc	Primary or below
\bigcirc	Lower secondary (Secondary 1 to 3)
\bigcirc	Upper secondary (Secondary 4 to 7 / DSE / Yi Jin)
\bigcirc	Tertiary: non-degree course (including diploma / certificate / sub-degree course)
\bigcirc	Tertiary: bachelor degree course
\bigcirc	Tertiary: postgraduate school or above
Occ	upation
(Own	ner / self-employed / freelance / part time / civil servant are not valid answers, please answer according to the job nature or
conte	ent)
\bigcirc	Administrator and professional
\bigcirc	Clerical and service worker
\bigcirc	Production worker
\bigcirc	Student
\bigcirc	Home-maker / housewife
\bigcirc	Retired person
\bigcirc	Unemployed / between jobs / other non-employed
\bigcirc	Other:
Whi	ich of the following best describes your political inclination?
\bigcirc	Localist
\bigcirc	Pro-democracy camp
\bigcirc	Centrist
\bigcirc	Pro-establishment camp
\bigcirc	No political inclination / politically neutral / do not belong to any camp
\bigcirc	Don't know / hard to say
\bigcirc	Other:

Area	of residence
\bigcirc	Central & Western District
\bigcirc	Wan Chai
\bigcirc	Eastern District
\bigcirc	Southern District
\bigcirc	Yau Tsim Mong
\bigcirc	Sham Shui Po
\bigcirc	Kowloon City
\bigcirc	Wong Tai Sin
\bigcirc	Kwun Tong
\bigcirc	Tsuen Wan
\bigcirc	Tuen Mun
\bigcirc	Yuen Long
\bigcirc	North District
\bigcirc	Tai Po
\bigcirc	Sai Kung
\bigcirc	Sha Tin
\bigcirc	Kwai Tsing
\bigcirc	Islands
Whi	ch candidate did you vote for in the 2019 District Council Election?
\bigcirc	Candidate of pro-democracy camp, including localist
\bigcirc	Candidate of non-pro-democracy camp, including pro-establishment camp and centrist
\bigcirc	Don't know / hard to say
\bigcirc	Blank / void vote
\bigcirc	Did not vote (was a registered voter of the election)
\bigcirc	Did not vote (was not a registered voter of the election)
Fnd	of Questionnaire

Thank you for completing the survey. For enquiries, please email us at panel@pori.hk or call us at 3844 3111 during office hours.