#### HONG KONG PUBLIC OPINION PROGRAM

HONG KONG PUBLIC OPINION RESEARCH INSTITUTE

香港民意研究所 之 香港民意研究計劃

Latest Tracking Poll Results
March 9, 2021

### **Contact Information**

2

- Date of survey: 24-26/2/2021
- Survey method: Random telephone survey conducted by real interviewers
- Target population: Cantonese-speaking Hong Kong residents aged 18+
- Sample size: 1,000 (including 500 landline and 500 mobile samples)
- Effective response rate: 57.2%
- Sampling error: Sampling error of percentages not more than +/-4%, that of net values not more than +/-8% and that of ratings not more than +/-0.1 at 95% conf. level
- Weighting method: Rim-weighted according to figures provided by the Census and Statistics Department. The gender-age distribution of the Hong Kong population came from "Mid-year population for 2019", while the educational attainment (highest level attended) distribution and economic activity status distribution came from "Women and Men in Hong Kong Key Statistics (2019 Edition)".

# **Survey Topic**

3

- Trust and Confidence Indicators
  - o People's trust in the HKSAR, Beijing Central and Taiwan Governments
  - People's confidence in the future and in "one country, two systems"
- People's Most Familiar Political Figures

### **Survey Result - Trust and Confidence Indicators**

## 4

### People's trust in the HKSAR Government

	18-22/1/2021	24-26/2/2021	Change	Record
Trust	28%	36%	<b>▲</b> 8% *	Record high since May 2019
Distrust	51%	50%	<b>V</b> 1%	Record low since Nov. 2020
Net trust	-23%	-14%	<b>\$9%</b>	Record high since Mar. 2019
Mean value	2.5	2.6	<b>▲</b> 0.1	Record high since May 2019

• Regarding people's trust in the HKSAR Government, 36% of the respondents expressed trust, 50% expressed distrust, thus the net trust value is negative 14 percentage points, a new high since March 2019. The mean score is 2.6, meaning between "quite distrust" and "half-half" in general.

## **Survey Result - Trust and Confidence Indicators**

## People's trust in Beijing Central and Taiwan Governments

	17-20/8/2020	24-26/2/2021	Change	Record
Net trust in Beijing Government	-29%	-2%	<b>27%</b> *	Record high since Sept. 2018
Net trust in Taiwan Government	2%	-9%	<b>V</b> 11% *	Record low since Aug. 2019

O Regarding people's trust in governments, the net trust in the HKSAR Government, the Beijing Central Government and the Taiwan Government are negative 14, negative 2 and negative 9 percentage points respectively. Compared to half a year ago, net trust in the Beijing Central Government has increased sharply by 27 percentage points, while that in the Taiwan Government has significantly decreased by 11 percentage points.

## **Survey Result - Trust and Confidence Indicators**

People's confidence in the future and in "one country, two systems"

	17-20/8/2020	24-26/2/2021	Change	Record
Net confidence in HK's future	-19%	3%	<b>▲21%</b> *	Record high since Jan. 2018
Net confidence in China's future	-4%	34%	<b>▲</b> 39% *	Record high since Jan. 2018
Net confidence in "one country, two systems"	-26%	-5%	<b>▲</b> 22% *	Record high since Sept. 2018

O As for the confidence indicators, net confidence in the future of Hong Kong, in the future of China and in "one country, two systems" are positive 3, positive 34 and negative 5 percentage points respectively. All three confidence indictors have surged by 21 to 39 percentage points compared to half a year ago.

# **Survey Topic**

 $\overline{7}$ 

- Trust and Confidence Indicators
  - o People's trust in the HKSAR, Beijing Central and Taiwan Governments
  - O People's confidence in the future and in "one country, two systems"
- People's Most Familiar Political Figures

## Most familiar political figures (Rank 1-10)

Rank #	Political figures	3-6/8/2020	24-26/2/2021	Change	Record
1	Carrie Lam	61%	61%		
2	Paul Chan	11%	32%	<b>▲21%</b>	All-time record high since Nov. 2012
3	Leung Chun-ying	22%	23%	<b>▲1</b> %	Record high since Aug. 2019
4	Regina Ip	17%	18%	<b>▲1</b> %	Record high since Apr. 2018
5	Tung Chee-hwa	18%	17%	<b>V</b> 1%	Record low since Oct 2016
6	Donald Tsang	13%	17%	<b>▲4</b> %	Record high since Feb. 2020
7	Teresa Cheng	11%	16%	<b>▲</b> 6%	All-time record high since Sept. 2018
8	Matthew Cheung	23%	14%	₹8%	Record low since Feb. 2020
9	Martin Lee	12%	14%	<b>▲3</b> %	Record high since Aug. 2019
10	Starry Lee	12%	11%	<b>V</b> 1%	Record low since Feb 2020

O Compared to half a year ago, regardless of their popularities, 8 political figures remain in the top 10. **Joshua Wong** and **Alvin Yeung** have fallen out of the list and are replaced by **Paul Chan** and **Teresa Cheung**. The naming percentages for **Carrie Lam**, **Paul Chan** and **Teresa Cheng** have registered new record high and that for **Tung Chee-hwa** has registered record low since 2016.

# If the rounded figures are the same, numbers after the decimal point will be considered.



# 10

### Most familiar political figures (Rank 11-20)

Rank #	<b>Political figures</b>	3-6/2/2020	3-6/8/2020	Change	Record
11	Joshua Wong	19%	10%	<b>V</b> 9%	Record low since Feb. 2020
12	Sophia Chan	7%	9%	<b>▲2</b> %	All-time record high since Jan. 2019
13	Tam Yiu-chung	10%	9%	<b>V</b> 1%	Record low since Feb. 2020
14	Leung Kwok-hung	8%	8%		
15	Jasper Tsang	9%	8%		
16	Lee Cheuk-yan	3%	8%	<b>▲5%</b>	Record high since Sept. 2018
17	John Tsang	5%	7%	<b>▲2%</b>	Record high since Feb. 2020
18	Anson Chan	9%	6%	<b>2</b> %	All-time record low since Mar 1997
19	Henry Tang	5%	6%	<b>▲2%</b>	Record high since Feb. 2020
20	Agnes Chow	3%	6%	<b>▲2%</b>	All-time record high since Aug. 2019

The naming percentages for **Sophia Chan** and **Agnes Chow** have both registered historical high, whereas that for **Anson Chan** has registered historical low.

# If the rounded figures are the same, numbers after the decimal point will be considered.

• Average rank for past 10 surveys (24-27/10/2016 - 24-26/2/2021)

Overall rank	Political figures	Average rank for 10 surveys	Overall rank	Political figures	Average rank for 10 surveys
1	Carrie Lam	1.6	11	Starry Lee	12.5
2	Leung Chun-ying	2.7	12	Paul Chan	15.4
3	Donald Tsang	4.0	13	Alvin Yeung	18.2
4	Tung Chee-hwa	4.6	14	Henry Tang	18.4
5	Regina Ip	6.0	15	Matthew Cheung	18.9
6	Martin Lee	8.7^	16	Joshua Wong	21.3
7	Leung Kwok-hung	8.7^	17	Michael Tien	21.7
8	Jasper Tsang	9.8	18	Raymond Wong	22.4
9	John Tsang	10.4	19	Tanya Chan	25.2
10	Anson Chan	12.1	20	Rita Fan / James Tien	26.7^

Based on the results of the past 10 surveys, Carrie Lam has the highest overall rank, followed by Leung Chun-ying, Donald Tsang and Tung Chee-hwa.

<sup>^</sup> The average ranks for 10 surveys are identical.

#### HONG KONG PUBLIC OPINION PROGRAM

HONG KONG PUBLIC OPINION RESEARCH INSTITUTE

香港民意研究所 之 香港民意研究計劃

Community Democracy Project Community Health Module
Latest Results
March 9, 2021

## **Contact Information - Community Health Module**



	HKPOP Panel					
Date of survey	March 1, 3pm –	March 8, 3pm				
Survey method	Online s	urvey				
Torget population	Hong Kong resid	lents aged 12+				
Target population	Representative Panel	Volunteer Panel				
Total sample size	673	4,933				
Response rate	7.7%	5.7%				
Sampling error	Sampling error of percentages at +/-4% at 95% confidence level +/-1% at 95% confidence level					
Weighting method	The figures are rim-weighted according to 1) gender-age distribution of Hong Kong population and by District Councils population figures from Census and Statistics Department; 2) Voting results of District Councils Election from Registration and Electoral Office; 3) rating distribution of Chief Executive from regular tracking surveys.					

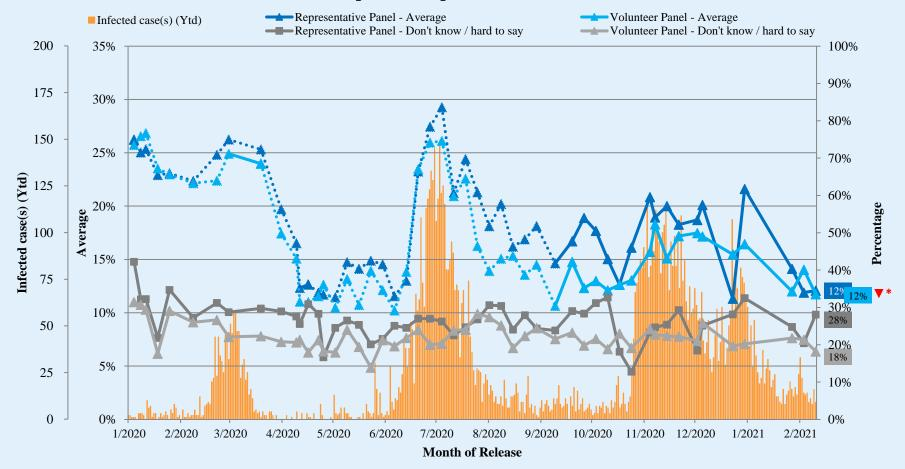
- Latest survey period: 1-8/3/2021
- Last survey period: 22/2-1/3/2021 (Representative Panel N= 667 Volunteer Panel N= 5,993)
- Second last survey period: 25/1-22/2/2021 (Representative Panel N= 816 Volunteer Panel N= 7,205)

Opinion Question^		Representa (N=	ative Panel 671)	Volunteer Panel (N=4,925)		
		Don't know / hard to say	Average	Don't know / hard to say	Average	
Q1 How likely do you think it is that	Latest	28%	12%	18%	12%▼*	
you will contract novel coronavirus pneumonia over the	Last	20%	12%	21%	14%	
next one month? [Logarithmic Scale]	Second Last	25%	14%	22%	12%	

<sup>^</sup> Answer options included: 0-10 rating scale, others and don't know / hard to say. Answer options changed from linear scale to logarithmic scale since Oct 2020.



#### Assessment of the public's expected chance of COVID-19 infection



<sup>^</sup> Answer options included: 0-10 rating scale, others and don't know / hard to say. Answer options changed from linear scale to logarithmic scale since Oct 2020.

- Latest survey period: 1-8/3/2021
- Last survey period: 22/2-1/3/2021 (Representative Panel N=667 Volunteer Panel N=6,003)
- Second last survey period: 25/1-22/2/2021 (Representative Panel N=814 Volunteer Panel N=7,203)

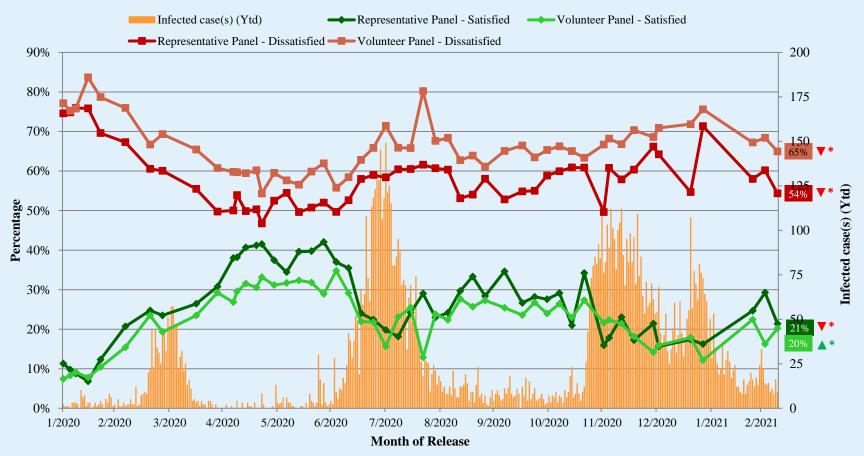
Opinion Question^		Rep	resentative	Panel (N=	671)	Volunteer Panel (N=4,928)			28)
		Satisfied	Half-half	Dissatisfied	Mean <sup>†</sup>	Satisfied	Half-half	Dissatisfied	Mean <sup>†</sup>
Q2 How satisfied or dissatisfied are	Latest	21%▼*	24%*	54%▼*	2.3	20%*	15%	65%▼*	2.1▲*
you with the <b>government's performance in</b>	Last	29%	10%	60%	2.3	16%	15%	68%	2.0
handling novel coronavirus pneumonia?	Second Last	25%	17%	58%	2.3	22%	10%	67%	2.1

<sup>^</sup> Answer options included: very much satisfied, somewhat satisfied, half-half, somewhat dissatisfied, very much dissatisfied and don't know / hard to say † The mean value is calculated by quantifying all individual responses into 1, 2, 3, 4, 5 marks according to their degree of positive level, where 1 is the lowest and 5 the highest, and then calculate the sample mean.

\* Significant change

17

#### Appraisal of HK Government's performance in handling novel coronavirus pneumonia



<sup>^</sup> Answer options included: very much satisfied, somewhat satisfied, half-half, somewhat dissatisfied, very much dissatisfied and don't know / hard to say \* Significant change

#### HONG KONG PUBLIC OPINION PROGRAM

HONG KONG PUBLIC OPINION RESEARCH INSTITUTE

香港民意研究所 之 香港民意研究計劃

Community Democracy Project - Community Health Module
Post-Epidemic Normality Resumption Index (PENRI)

Latest Results
March 9, 2021

## **Contact Information - PENRI**

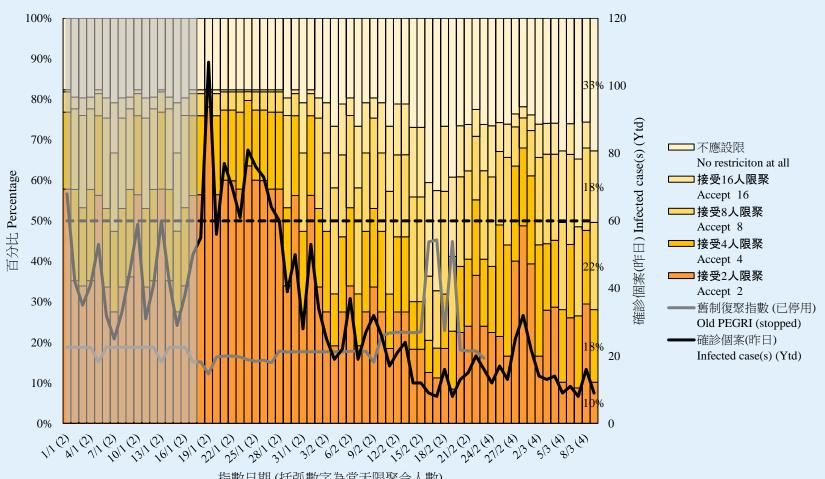
19

	HKPOP Panel
Date of survey	February 24, 3pm – March 2, 3pm
Survey method	Online survey
Target population	Hong Kong residents aged 12+
Total sample size	6,605
Response rate	6.9%
Sampling error	Sampling error of percentages at +/-1% at 95% confidence level
Weighting method	The figures are rim-weighted according to 1) gender-age distribution of Hong Kong population and by District Councils population figures from Census and Statistics Department; 2) Voting results of District Councils Election from Registration and Electoral Office; 3) rating distribution of Chief Executive from regular tracking surveys.

## **Survey Result - PENRI**



疫後復聚指數 Post-Epidemic Gathering Resumption Index (PEGRI)



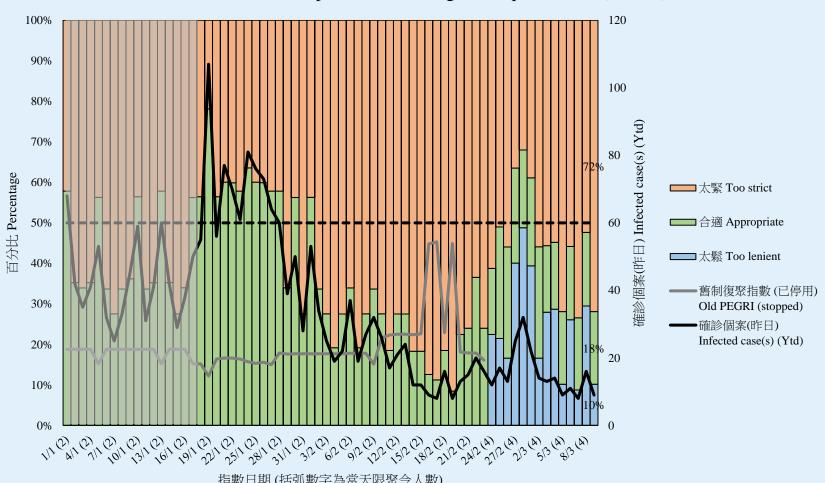
指數日期(括弧數字為當天限聚令人數)

Date of PEGRI (figures in bracket = size of group gathering allowed that day)

## **Survey Result - PENRI**



疫後復聚指數 Post-Epidemic Gathering Resumption Index (PEGRI)



指數日期(括弧數字為當天限聚令人數)

Date of PEGRI (figures in bracket = size of group gathering allowed that day)