#### HONG KONG PUBLIC OPINION PROGRAM

HONG KONG PUBLIC OPINION RESEARCH INSTITUTE

香港民意研究所 之 香港民意研究計劃

Latest Tracking Poll Results
February 23, 2021

#### **Contact Information**

2

- Date of survey: 2-5/2/2021
- Survey method: Random telephone survey conducted by real interviewers
- Target population: Cantonese-speaking Hong Kong residents aged 18+
- Sample size: 1,018 (including 514 landline and 504 mobile samples)
- Effective response rate: 62.9%
- Sampling error: Sampling error of ratings not more than +/-2.9 at 95% conf. level
- Weighting method: Rim-weighted according to figures provided by the Census and Statistics Department. The gender-age distribution of the Hong Kong population came from "Mid-year population for 2019", while the educational attainment (highest level attended) distribution and economic activity status distribution came from "Women and Men in Hong Kong Key Statistics (2019 Edition)".

## **Survey Topic**

#### Social indicators

- Core indicators
- Degree of freedom
- Degree of stability
- Degree of prosperity
- Compliance with the rule of law
- Degree of democracy
- Non-core indicators
- Degree of public order
- Degree of civilization
- Degree of social welfare sufficiency
- Degree of efficiency
- Degree of corruption-free practices
- Degree of equality
- Degree of fairness

#### Freedom indicators

- o Freedom of religious belief
- Freedom to enter or leave Hong Kong
- Freedom to engage in artistic and literary creation
- o Freedom to engage in academic research
- Freedom of speech
- Freedom of publication
- Freedom of press
- Freedom to strike
- Freedom of association
- Freedom of procession and demonstration

#### • Rule of law indicators

- Impartiality of the courts
- o Fairness of the judicial system
- Support rating of Chief Justice of the Court of Final Appeal



#### Five Core Social Indicators

	4-8/1/2021	2-5/2/2021	Change	Record
Freedom	4.45	5.02	▲0.57 *	Record high since Apr. 2020
Stability	4.04	4.99	▲0.94 *	Record high since May 2019
Prosperity	4.09	4.96	▲0.87 *	Record high since Jul. 2020
Rule of law	3.80	4.50	<b>▲</b> 0.70 *	Record high since May 2019
Democracy	3.56	4.27	▲0.71 *	Record high since Jul. 2020

On a scale of 0 to 10, people's ratings on the five core social indicators ranked from the highest to the lowest are "freedom", "stability", "prosperity", "rule of law" and "democracy". Their scores are 5.02, 4.99, 4.96, 4.50 and 4.27 respectively. Compared with a month ago, all social indicators have increased significantly.





調查月份 Month of Survey





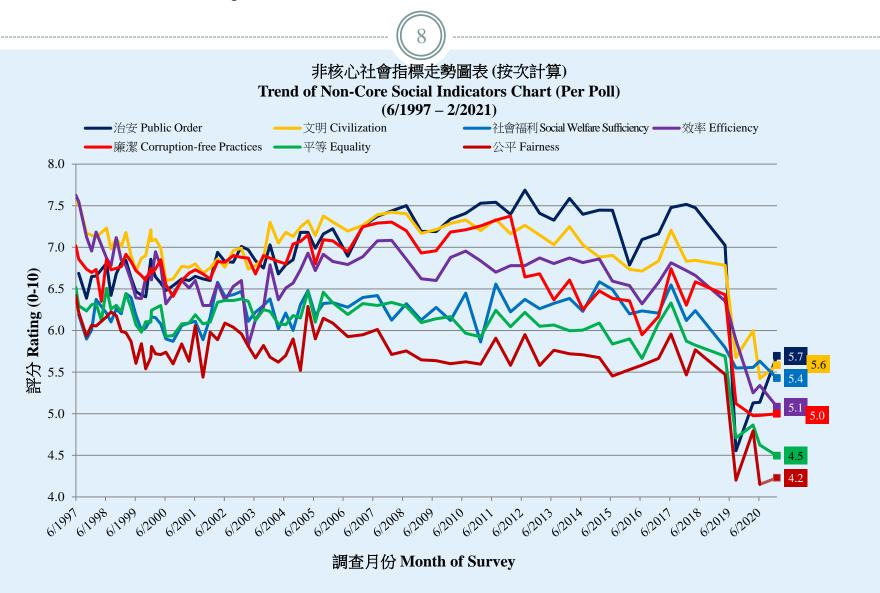
調查月份 Month of Survey

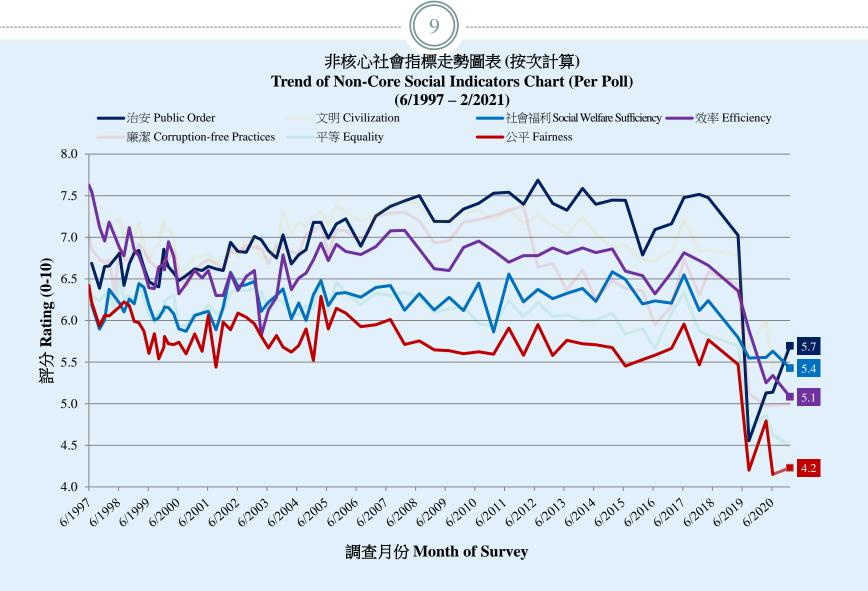
# 7

#### Seven Non-Core Social Indicators

	6-9/7/2020	2-5/2/2021	Change	Record
Public Order	5.14	5.70	▲0.56*	Record high since May 2019
Civilization	5.42	5.58	▲0.16	Record high since Apr. 2020
Social Welfare Sufficiency	5.63	5.43	▼0.20	All-time record low since Jul. 1997
Efficiency	5.34	5.08	▼0.26	All-time record low since Jun. 1997
Corruption-Free Practices	4.98	5.00	▲0.02	Record high since Sept. 2019
Equality	4.62	4.50	▼0.13	All-time record low since Jun. 1997
Fairness	4.15	4.23	▲0.08	Record high since Apr. 2020

O Compared with the previous survey, rating of "public order" has increased significantly, while ratings of "social welfare sufficiency", "efficiency" and "equality" have all registered all-time lows since records began in 1997.





## **Survey Topic**

## 10

#### Social indicators

- Core indicators
- o Degree of freedom
- o Degree of stability
- Degree of prosperity
- O Compliance with the rule of law
- O Degree of democracy
- Non-core indicators
- O Degree of public order
- O Degree of civilization
- O Degree of social welfare sufficiency
- Degree of efficiency
- O Degree of corruption-free practices
- Degree of equality
- Degree of fairness

#### Freedom indicators

- Freedom of religious belief
- Freedom to enter or leave Hong Kong
- Freedom to engage in artistic and literary creation
- o Freedom to engage in academic research
- Freedom of speech
- Freedom of publication
- Freedom of press
- Freedom to strike
- Freedom of association
- Freedom of procession and demonstration

#### Rule of law indicators

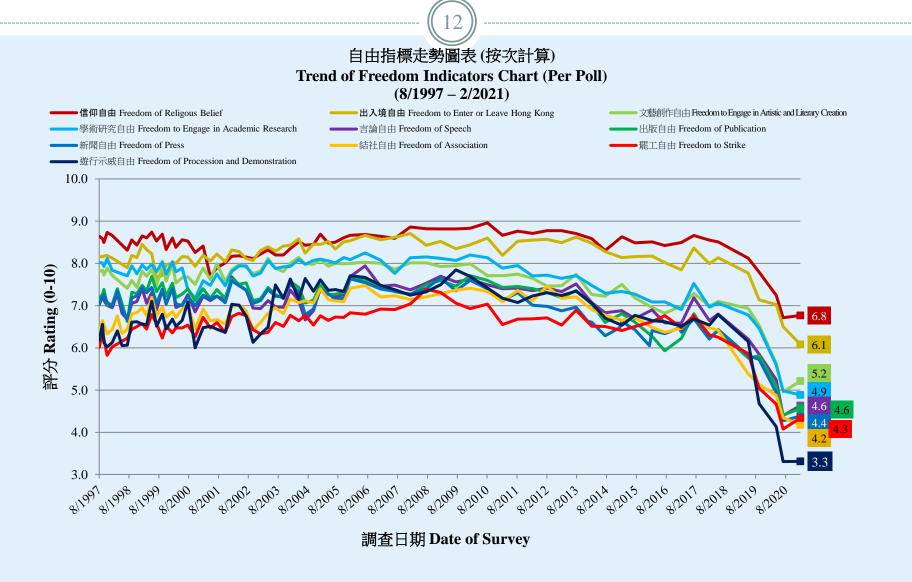
- Impartiality of the courts
- o Fairness of the judicial system
- Support rating of Chief Justice of the Court of Final Appeal

#### Ten Freedom Sub-Indicators

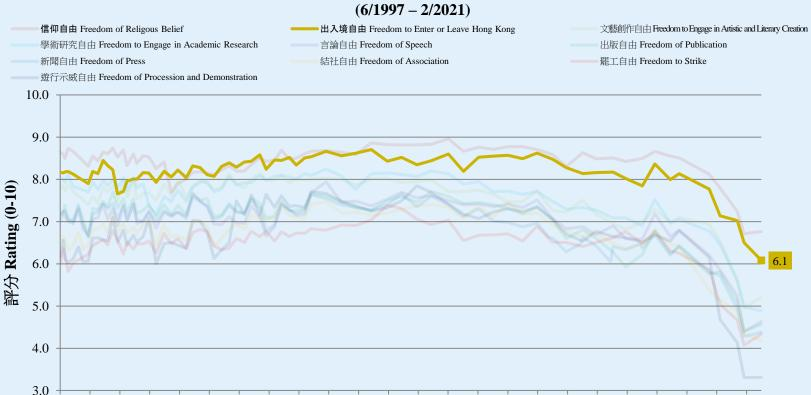
	6-9/7/2020	2-5/2/2021	Change	Record
Degree of freedom (repeated listing)	4.84	5.02	▲0.18	Record high since Apr. 2020
Freedom of religious belief	6.71	6.76	▲0.05	Record high since Apr. 2020
Freedom to enter or leave Hong Kong	6.50	6.08	<b>V</b> 0.42 *	All-time record low since Aug. 1997
Freedom to engage in artistic and literary creation	4.96	5.21	▲0.25	Record high since Apr. 2020
Freedom to engage in academic research	4.98	4.88	<b>V</b> 0.10	All-time record low since Aug. 1997
Freedom of speech	4.39	4.63	<b>▲</b> 0.24	Record high since Apr. 2020
Freedom of publication	4.40	4.57	▲0.16	Record high since Apr. 2020
Freedom of press	4.27	4.38	<b>▲</b> 0.11	Record high since Apr. 2020
Freedom to strike	4.08	4.34	▲0.26	Record high since Apr. 2020
Freedom of association	4.35	4.17	<b>V</b> 0.17	All-time record low since Aug. 1997
Freedom of procession and demonstration	3.31	3.31		

Compared with the previous survey, freedom of "entering or leaving Hong Kong" has dropped significantly, while freedoms of "entering or leaving Hong Kong", "academic research" and "association" have registered all-time lows since records began in 1997.

\* Significant change

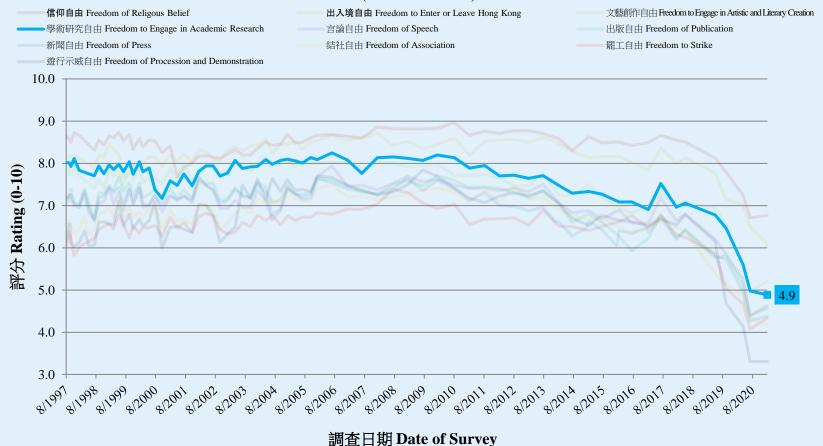




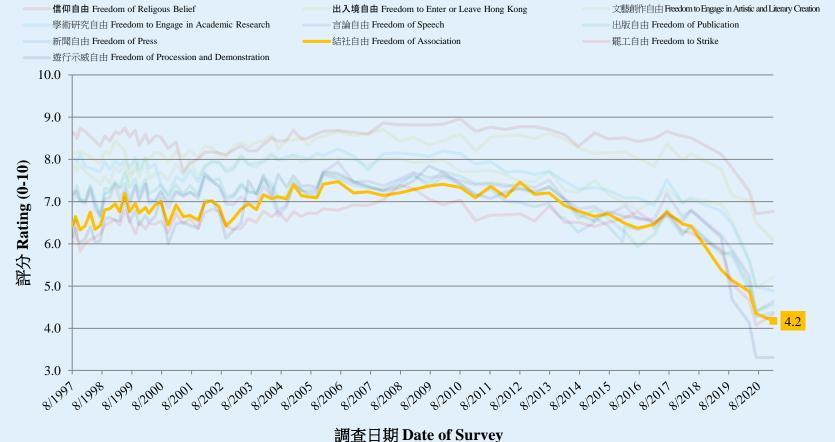


調查日期 Date of Survey









## **Survey Topic**

# 17

#### Social indicators

- Core indicators
- O Degree of freedom
- Degree of stability
- Degree of prosperity
- O Compliance with the rule of law
- O Degree of democracy
- Non-core indicators
- O Degree of public order
- O Degree of civilization
- O Degree of social welfare sufficiency
- O Degree of efficiency
- O Degree of corruption-free practices
- Degree of equality
- Degree of fairness

#### Freedom indicators

- Freedom of religious belief
- Freedom to enter or leave Hong Kong
- Freedom to engage in artistic and literary creation
- o Freedom to engage in academic research
- Freedom of speech
- Freedom of publication
- Freedom of press
- Freedom to strike
- Freedom of association
- Freedom of procession and demonstration

#### Rule of law indicators

- Impartiality of the courts
- Fairness of the judicial system
- Support rating of Chief Justice of the Court of Final Appeal

## **Survey Result – Rule of law Indicators**

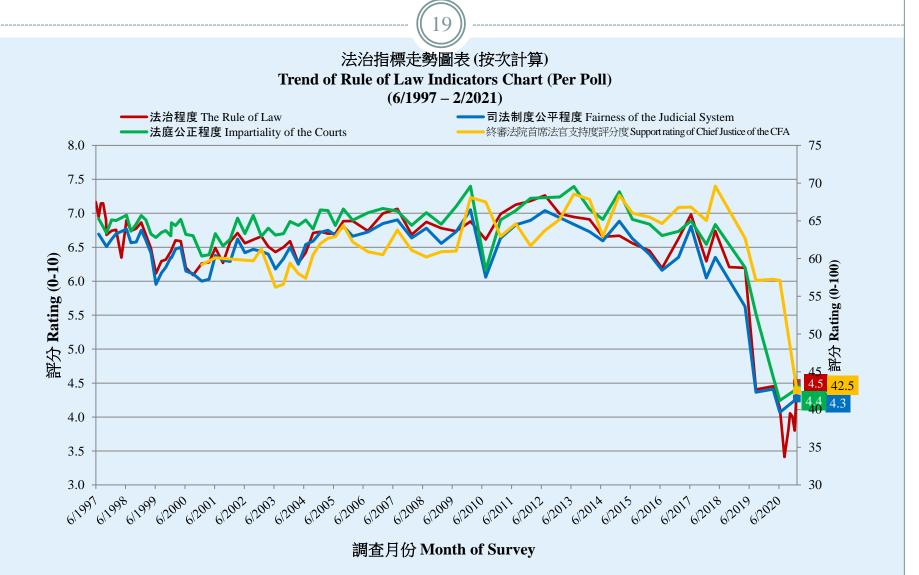
18

#### Two Rule of law Sub-indicators and the Rating of the Chief Justice

	6-9/7/2020	2-5/2/2021	Change	Record
Compliance with the rule of law (repeated listing)	4.14	4.50	▲0.36 *	Record high since May 2019
Impartiality of the courts	4.24	4.42	▲0.17	Record high since Apr. 2020
Fairness of the judicial system	4.07	4.27	▲0.20	Record high since Apr. 2020
Support rating of Chief Justice of the CFA	57.5	42.5	<b>V</b> 14.6 *	All-time record low since Jan. 2001

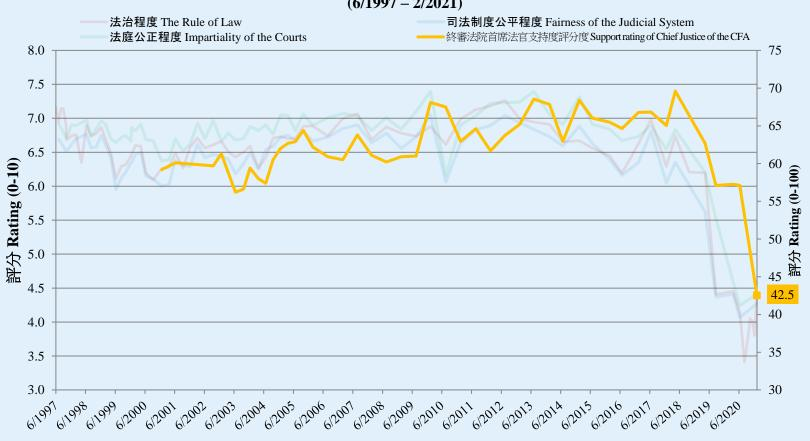
O As for the two rule of law sub-indicators, "impartiality of the courts" got 4.42 marks, while "fairness of the judicial system" got 4.27 marks. As for Chief Justice Andrew Cheung, his support rating is 42.5 on a scale of 0 to 100, which is significantly lower than the last rating of Geoffrey Ma before he stepped down, also representing an all-time low since record began in 2001.

## **Survey Result – Rule of law Indicators**



## **Survey Result – Rule of law Indicators**





調查月份 Month of Survey

#### HONG KONG PUBLIC OPINION PROGRAM

HONG KONG PUBLIC OPINION RESEARCH INSTITUTE

香港民意研究所 之 香港民意研究計劃

Community Democracy Project Community Health Module
Latest Results
February 23, 2021

## **Contact Information - Community Health Module**



	HKPOP Panel							
Date of survey	January 25, 3pm – February 22, 3pm							
Survey method	Online survey							
Torget population	Hong Kong residents aged 12+							
Target population	Representative Panel	Volunteer Panel						
Total sample size	816	7,215						
Response rate	9.2%	8.3%						
Sampling error	Sampling error of percentages at +/-3% at 95% confidence level	Sampling error of percentages at +/-1% at 95% confidence level						
Weighting method	The figures are rim-weighted according to 1) gender-age distribution of Hong Kong population and by District Councils population figures from Census and Statistics Department; 2) Voting results of District Councils Election from Registration and Electoral Office; 3) rating distribution of Chief Executive from regular tracking surveys.							

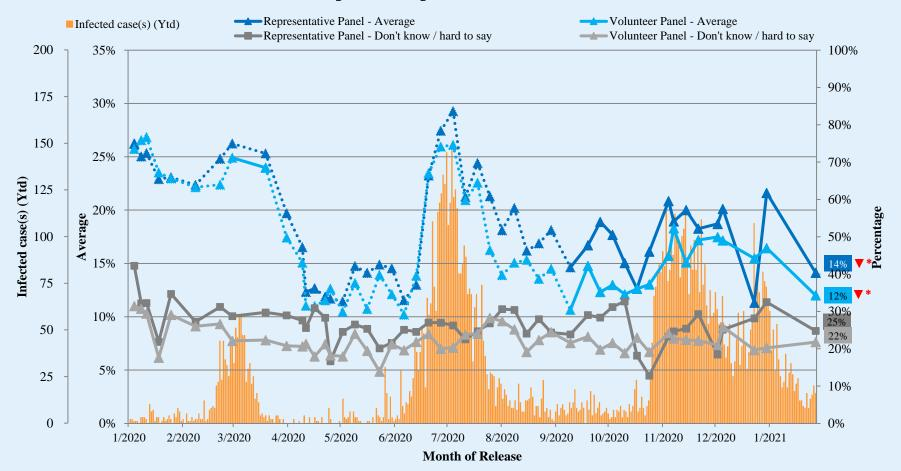
- Latest survey period: 25/1-22/2/2021
- Last survey period: 18-25/1/2021 (Representative Panel N= 544 Volunteer Panel N= 4,267)
- Second last survey period: 8-18/1/2021 (Representative Panel N= 481 Volunteer Panel N= 4,746)

Opinion Question^		Representa (N=	ative Panel 816)	Volunteer Panel (N=7,205)			
Opinion Question	o paratition of the state of th		Average	Don't know / hard to say	Average		
Q1 How likely do you think it is that you will contract novel coronavirus pneumonia over the next one month? [Logarithmic Scale]  Second Last	25%	14%▼*	22%	12%▼*			
	Last	33%	22%	20%	16%		
		28%	11%	20%	15%		

<sup>^</sup> Answer options included: 0-10 rating scale, others and don't know / hard to say. Answer options changed from linear scale to logarithmic scale since Oct 2020.

25

#### Assessment of the public's expected chance of COVID-19 infection



<sup>^</sup> Answer options included: 0-10 rating scale, others and don't know / hard to say. Answer options changed from linear scale to logarithmic scale since Oct 2020.

- Latest survey period: 25/1-22/2/2021
- Last survey period: 18-25/1/2021 (Representative Panel N=543 Volunteer Panel N=4,274)
- Second last survey period: 8-18/1/2021 (Representative Panel N=479 Volunteer Panel N=4,749)

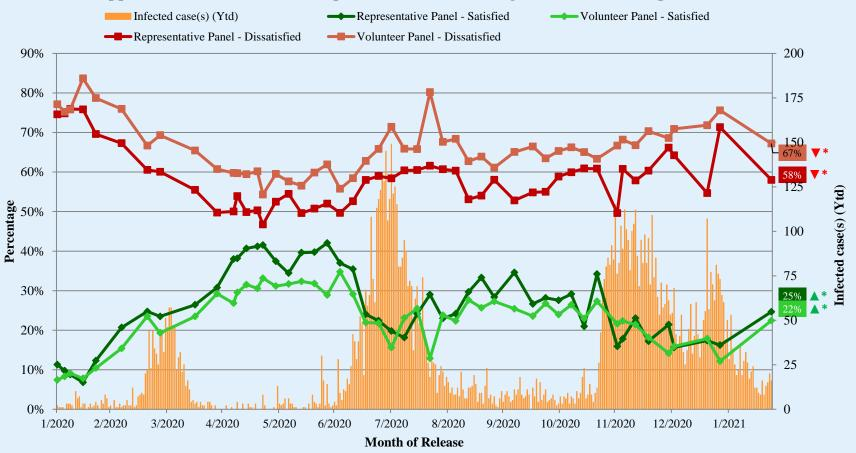
Opinion Question^		Rep	resentative	Panel (N=	814)	Volunteer Panel (N=7,203)					
Opinion Quest	1011**	Satisfied	Half-half	Dissatisfied	Mean <sup>†</sup>	Satisfied	Half-half	Dissatisfied	Mean <sup>†</sup>		
Q2 How satisfied or dissatisfied are	Latest	25% 🛋*	17%▲*	58%▼*	2.3▲*	22%**	10%▼*	67%▼*	2.1 *		
you with the government's Las performance in	Last	16%	12%	71%	2.0	12%	11%	76%	1.8		
handling novel coronavirus pneumonia?	Second Last	17%	28%	55%	2.2	18%	10%	72%	1.9		

<sup>^</sup> Answer options included: very much satisfied, somewhat satisfied, half-half, somewhat dissatisfied, very much dissatisfied and don't know / hard to say † The mean value is calculated by quantifying all individual responses into 1, 2, 3, 4, 5 marks according to their degree of positive level, where 1 is the lowest and 5 the highest, and then calculate the sample mean.

\* Significant change

27

#### Appraisal of HK Government's performance in handling novel coronavirus pneumonia



<sup>^</sup> Answer options included: very much satisfied, somewhat satisfied, half-half, somewhat dissatisfied, very much dissatisfied and don't know / hard to say \* Significant change

#### HONG KONG PUBLIC OPINION PROGRAM

HONG KONG PUBLIC OPINION RESEARCH INSTITUTE

香港民意研究所 之 香港民意研究計劃

Community Democracy Project - Community Health Module
Post-Epidemic Normality Resumption Index (PENRI)

Latest Results
February 23, 2021

#### **Contact Information - PENRI**

29

	HKPOP Panel
Date of survey	January 8, 3pm – February 22, 3pm
Survey method	Online survey
Target population	Hong Kong residents aged 12+
Total sample size	6,721
Response rate	7.0%
Sampling error	Sampling error of percentages at +/-1% at 95% confidence level
Weighting method	The figures are rim-weighted according to 1) gender-age distribution of Hong Kong population and by District Councils population figures from Census and Statistics Department; 2) Voting results of District Councils Election from Registration and Electoral Office; 3) rating distribution of Chief Executive from regular tracking surveys.

# **Survey Result - PENRI**

(30)

Date of Publication	9/2	10/2	11/2	12/2	13/2	14/2	<u>15/2</u>	<u>16/2</u>	<u>17/2</u>	18/2	<u>19/2</u>	20/2	21/2	22/2	23/2
Imported Cases(Ytd)	4	5	0	4	6	2	2	5	2	4	0	1	5	1	3
<b>Local Infection Cases(Ytd)</b>	28	21	17	17	18	10	10	4	6	12	8	12	10	19	13
Post-Epidemic Gathering Resumption Index (PEGRI)	15.1	21.6	22.3	22.5	22.5	22.4	22.6	44.8	45.3	22.9	44.9	18.1	17.9	17.9	16.1

## **Survey Result - PENRI**

